



# AIRPOT BREWER

### THE TRUTH::

- Coffee oils stick to whatever they touch.
- Coffee oils cannot be removed with soap and water.
- Rancid coffee oils ruin the flavor of coffee.

### THE SOLUTION:

- Daily cleaning of your brew basket and all airpots/brewing containers
- Wiping the area above the brew basket.

### **BREWING EXCELLENT COFFEE:**

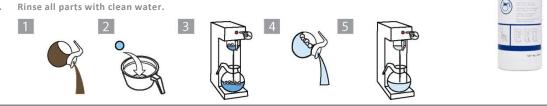
- Coffee should only be served after brewing cycle is 100% complete.
- Hold fresh coffee for no longer than 2 hours as oxidation causes acidic and bitter favors to increase. If there is too much waste, brew smaller batch sizes.

## TABZ

### **INSTRUCTIONS FOR DAILY USE**

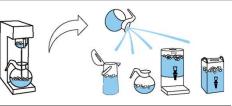
тм

- 1. Discard all coffee from vessel.
- Place tablets in center of brew basket (see below for dosage). 2.
- Run brew cycle into server and hold. 3.
- Discard solution and remove any residue. 4.
- 5.



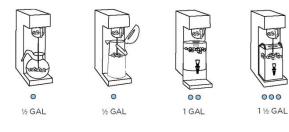
### TIPS

- Clean inside of additional servers with one (1) Tabz tablet per 2 liters of hot water
- Solution can be used to wipe spray heads. •



AB7

### **DOSAGE INSTRUCTIONS**



Urnex Brands, LLC info@urnex.com | www.urnex.com One (1) tablet per 2 liter / ½ GAL vessel capacity.